Update Call Q1 2023/24

HORNBACH Holding AG & Co. KGaA Karin Dohm (CFO)

June 23, 2023, 8:30 a.m. CEST

Disclaimer

This document has been prepared by HORNBACH Holding AG & Co. KGaA (the "Company", and together with its consolidated subsidiaries, the "HORNBACH Group") solely for informational purposes. This disclaimer shall apply in all respects to the entire presentation, including any oral presentation of the slides by the representatives of the Company (or any other person on behalf of the Company), any questions-and-answer session that follows an oral presentation as well as any additional materials distributed at, or in connection with, this presentation (collectively, the "Presentation").

The Presentation may not be reproduced or redistributed in whole or in part without the prior written consent of the Company.

None of the Company, its affiliates or any of their respective board members, directors, officers, employees, agents or any other person shall have any liability whatsoever (in negligence or otherwise) for any loss howsoever arising from any use of the Presentation or its contents or otherwise arising in connection with the Presentation. The information and opinions contained in this Presentation do not purport to be comprehensive, are provided as of the date of the document and are subject to change without notice. The Company is not under any obligation to update or keep current the information contained in the Presentation.

The Presentation does not constitute or form part of, and should not be construed as, an offer to sell or issue, or the solicitation of an offer to purchase, subscribe to, or acquire, securities of the Company or its affiliates, or an inducement to enter into investment activity in the United States or in any other country. No part of this Presentation, nor the fact of its distribution, should form the basis of, or be relied on by any person in connection with, any contract or commitment or investment decision whatsoever.

Certain industry, market and competitive position data contained in this Presentation come from official or third-party sources. Third-party publications, studies and surveys generally state that the data contained therein has been obtained from sources believed to be reliable but that there is no guarantee of the accuracy or completeness of such data. While the Company believes that each of the publications, studies and surveys has been prepared by a reputable source, the Company has not independently verified the data contained therein, and the Company assumes no responsibility whatsoever in respect of the accuracy and completeness of any such data. In addition, certain industry, market and competitive position data contained in this Presentation come from the HORNBACH Group's own research and analyses and certain estimates are based on the knowledge and experience of the HORNBACH Group's management in the markets in which the HORNBACH Group operates. While the Company believes that such research, analyses and estimates are reasonable and reliable, they, and their underlying methodology and assumptions, have not been verified by any independent source for accuracy and completeness and are subject to change without notice. Therefore, the Company also assumes no responsibility whatsoever in respect of the accuracy and completeness of any such research, analyses and estimates.

Certain information in the Presentation, including, inter alia, statements regarding the possible or assumed future performance of the Company and its affiliates or its industry or other projections, constitute forward-looking statements. These statements reflect the Company's current knowledge and expectations and projections about future events. By their nature, forward-looking statements involve known and unknown risks, uncertainties, assumptions and other factors because they relate to events and depend on circumstances that will occur in the future whether or not outside the control of the Company. Such factors include, but are not limited to, changes in economic conditions and industry-specific conditions, the competitive as well as the political situation, changes in national and international law, interest rate or exchange rate fluctuation, legal disputes and investigations, and the availability of funds. These factors may cause actual results, performance or developments to differ materially from those expressed or implied by such forward-looking statements. Accordingly, no assurance is given that such forward-looking statements are correct, complete or accurate. They speak only as at the date of the Presentation and the Company undertakes no obligation to update these forward-looking statements.

The financial information of the HORNBACH Group included in the Presentation should be read in conjunction with the relevant audited annual financial statements, reviewed half-year financial statements and unaudited quarterly financial statements. In addition to figures prepared in accordance with IFRS, the Presentation also includes certain alternative performance measures. These alternative performance measures have been included because the Company believes that investors may find them helpful to assess the HORNBACH Group's performance. However, these alternative performance measures should be considered only in addition to, but not in isolation or as a substitute for, the information prepared in accordance with IFRS. Alternative performance measures may define or calculate these performance measures in different ways.

Due to rounding, numbers presented in this Presentation may not add up precisely to the totals provided and percentages may not precisely reflect the absolute figures.



Spring quarter impacted by adverse weather conditions — FY outlook confirmed

Quarterly sales only slightly down in Q1 despite strong headwinds in March and April

• Q1 2023/24 net sales below previous year's record level: -2.2% to € 1,773.5m

HORNBACH Baumarkt expanding market share specifically in the Netherlands, Switzerland and Czechia

Earnings below previous year's quarter following topline pressure in spring

- Q1 2023/24 adj. EBIT at € 109.4m (-26.2%)
- Gross margin at 33.6% from 34.2% in Q1 2022/23

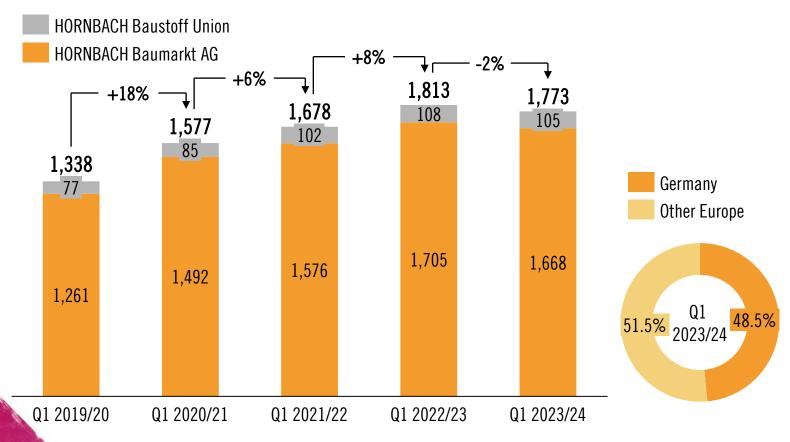
FY 2023/24 guidance as of May 16, 2023 confirmed

- Sales at about previous year's level (€ 6,263m)
- Adjusted EBIT downside risk of 5-15% vs. FY 2022/23 (€ 290.1m)



Net sales in Q1 2023/24 slightly below previous year's record level

Q1 net sales (Mar 1 - May 31)



- Net sales HORNBACH Baumarkt subgroup -2.2%
 - Germany: -5.2%
 - Other Europe: +0.8%
- Net sales HORNBACH Baustoff subgroup -2.4%
- 51.5% of HORNBACH Baumarkt subgroup sales outside of Germany



Like-for-like sales slightly down against strong previous quarter

- Demand impacted by unfavorable weather **conditions** at the start of the main DIY and gardening season across Europe
- Strong performance in the Netherlands driven by increased footfall and strong project sales
- Group-wide on average 1.5 business days **less** than in previous year's quarter

Like-for-like sales growth¹⁾ per quarter and financial year in %

	Q1 2022/23	Q2 2022/23	Q3 2022/23	Q4 2022/23	FY 2022/23	Q1 2023/24
Total	5.3	(1.7)	7.2	4.1	3.6	(3.2)
Germany	4.4	(2.9)	7.8	0.7	2.4	(5.7)
Other Europe	6.2	(0.6)	6.7	7.5	4.7	(0.8)
Austria	(2.5)	(8.0)	11.3	7.3	2.8	(6.6)
Czechia	18.0	(1.2)	3.6	0.4	5.4	(3.2)
Luxembourg	(7.3)	(2.6)	6.4	5.7	(0.4)	0.6
Netherlands	22.5	0.3	11.4	21.3	13.2	7.7
Romania	14.1	5.8	10.1	3.7	8.6	(2.2)
Slovakia	16.0	1.2	8.9	9.5	8.7	(0.4)
Sweden	(3.6)	(3.7)	(4.0)	(6.9)	(4.3)	(7.1)
Switzerland	(12.2)	(3.6)	(0.4)	(0.2)	(5.0)	(2.3)

©HORNBACH Group 2023

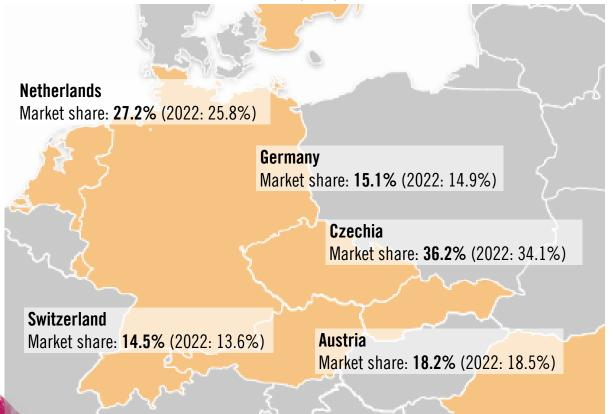


Lfl = Like-for-like, In constant currencies; includes sales from all stores that have been open for at least one year as well as sales from online shop

HORNBACH Baumarkt: Gaining further market share

Large DIY stores > 1,000 sqm

Market share of HORNBACH Baumarkt January – April 2023 in % (GfK)

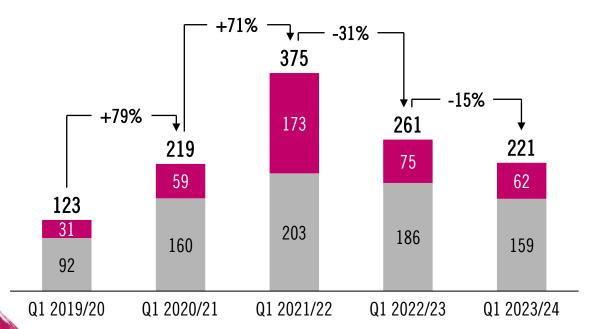


- HORNBACH continued to gain market share (GfK) in several countries between January and April 2023
- Market share in **Germany** increased to **15.1%**
- 2022/23 store openings in **Germany** (Leipzig) and **the Netherlands** (Enschede) supporting continued growth

E-commerce share remains above pre-Covid levels — direct delivery established

9.7% 14.7% 23.9% 15.3% 13.3% E-commerce share





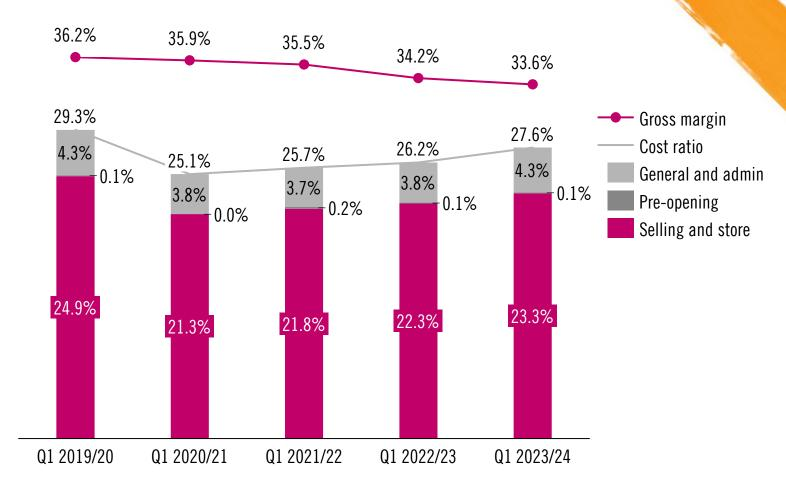
- E-commerce share of HORNBACH Baumarkt sales (incl. Click & Collect) at 13.3% in Q1 2023/24
- Direct delivery still strongly above prepandemic level, confirming direct delivery as an established sales channel in DIY and DIFM
- Click & Collect declined as expected compared to the height of the pandemic, but volume doubled compared to 2019/20



Cost structure impacted by inflationary pressures

- Gross margin lower amid a challenging market environment
- Selling and store expenses

 in % of sales increase due to higher cost for personnel (incl. one-off inflation support payments)
- General and administration expenses in % of sales increase mainly due to further investments in IT



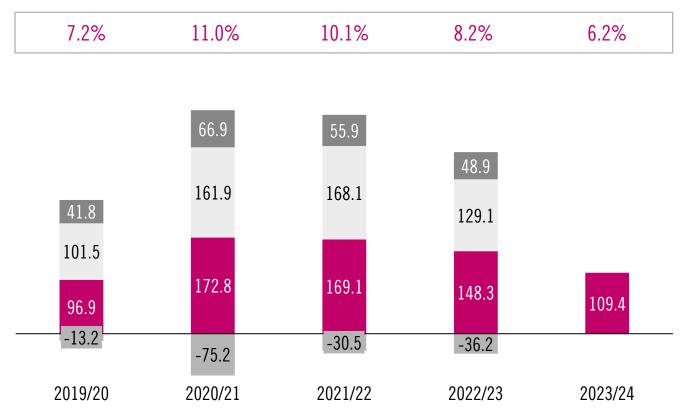


Adjusted EBIT below previous year due to lower top line and cost pressures

- Adjusted EBIT on Group level down 26% in Q1 2023/24 vs. previous year
- Non-operating income from the sale of land

Reconciliation (in €m)	Q1 2022/23	Q1 2023/24	
EBIT	148.6	109.9	
Non-operating effects	0.2	0.4	
Adjusted EBIT	148.3	109.4	

Adjusted EBIT and adjusted EBIT margin Q1:



¹⁾ adjusted to exclude non-operating earnings items, e.g. impairment losses on assets, income from disposals of properties, income from write-ups of assets impaired in previous years

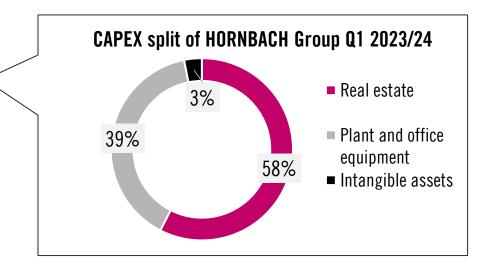


Q1 cash flow in € million

Funds from operations remain on a solid level

	Q1 2022/23	Q1 2023/24
Cash flow from operating activities	175.6	30.6
of which: funds from operations	164.4	129.1
of which: change in working capital	11.2	-98.5
Cash flow from investing activities	-49.2	-48.3
of which: gross CAPEX	-52.3	-51.1
Cash flow from financing activities	-13.1	-51.2
Cash-effective change in cash and cash equivalents	113.3	-68.9
Free cash flow (after net CAPEX)	126.4	-17.7

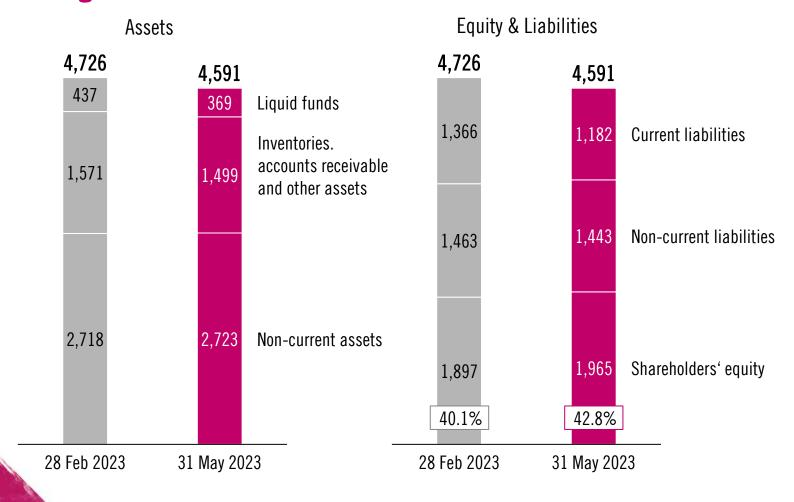
- Decline in operating cashflow mainly related to planned reduction of short-term liabilities (working capital)
- Financing activities include reduction of the drawdown of the syndicated loan (-€ 20m)





Balance sheet in € million

Strong balance sheet structure



- Successful reduction of inventories by € 71m
- Decrease in liabilities (long- and short term)
- Equity ratio further strengthened at 42.8%



Guidance and store openings

Outlook for FY 2023/24 - FY Guidance as of May 16, 2023 confirmed

Net sales 2023/24	At about the level of 2022/23		
Net sales 2022/23	€ 6,263m		
Adjusted EBIT 2023/24	Group adj. EBIT difficult to guide in light of the challenging environment, with downside risk (-5% to -15%) vs. 2022/23		
Adjusted EBIT 2022/23	€ 290.1m		

Additional items

CAPEX 2023/24 On the level of 2022/23

CAPEX 2022/23 € 203.5m

Czech Republic Nuremberg to be closed in Dec 2023 and reopened in 2025 Slovakia HORNBACH stores
 BODENHAUS stores

HORNBACH Baumarkt: Store openings in 2023/24

Future developments are subject to considerable uncertainty, Please see disclaimer at the beginning of the presentation regarding forward-looking statements.





Upcoming events & contact

Financial Calendar

September 4, 2023

September 5, 2023

November 27, 2023

December 20, 2023

July 7, 2023 Annual General Meeting HORNBACH Holding AG & Co. KGaA

German Fall Conference (Equity Forum), Frankfurt

ODDO BHF / Commerzbank Corporate Conference, Frankfurt

September 18, 2023 Berenberg & Goldman Sachs German Corporate Conference, Munich

September 27, 2023 Half-year financial report as of August 31, 2023

Deutsches Eigenkapitalforum, Frankfurt

Quarterly Statement Q3 2023/24 as of November 30, 2023

Investor Relations contact

Antje Kelbert

 $(+49) \ 0 \ 63 \ 48 \ / \ 60 \ -2444$ antje.kelbert@hornbach.com

Anne Spies

(+49) 0 63 48 / 60 - 4558 anne.spies@hornbach.com

Jonas Peter

(+49) 0 63 48 / 60 - 5398 Jonas.peter@hornbach.com

www.hornbach-group.com HORNBACH on LinkedIn

Updates on our IR website



